SET LAUFEN PRO S

Countertop basin Compact 81895.9



| TECHNICAL DATA | | |
|-----------------------|--|--|
| Order no. | 81895.9 | |
| Certified to | EN 31 | |
| Dimensions | 600 x 380 mm | |
| Inside dimensions | | |
| of the basin | 540 x 225 mm mm | |
| matching for | Vanity unit Laufen Pro S, order no. 48303.1, | |
| | 48303.2 | |
| Specification | Charge 104 – 1 centre tap hole | |
| Special specification | Charge 109 – without tap hole | |
| | Charge 142 – without tap hole, without overflow | |
| | and without open drain | |
| | Charge 156 - 1 centre tap hole, without overflow | |
| | and without open drain | |
| Weight | 13,0 kg | |
| Accessories excl. | Siphon cover, order no. 81995.1 | |
| | Pedestal, order no. 81995.0 | |

| Mounting acc. excl. | Mounting set M10 x 140 mm, order no. 89988.2 |
|---------------------|--|
| Colours | see colour table |

SPECIFICATION TEXT

Compact countertop basin LAUFEN PRO S, sanitary ceramic EN 31

dimensions 600 x 380 mm, angular

1 centre tap hole

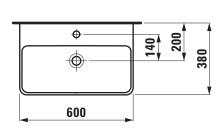
Special feature: overflow channel glazed

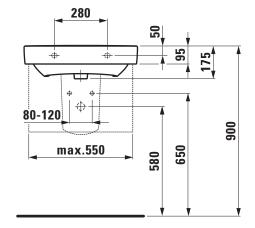
Further options / accessories: Surface refinement LCC (only white), without tap holes, without tap holes/overflow and open drain,

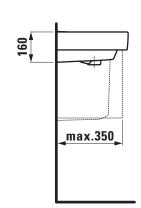
1 tap hole/without overflow and open drain, siphon cover, pedestal, bathtubs, vanity unit, furniture

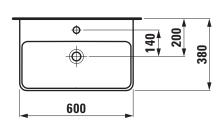
Order no. 81895.9

TECHNICAL DRAWINGS / S 1 : 20









^{* =} Effective height must be fixed according to the height of the pedestal.

